

















Guillemot Corporation SA 2018 interim results

SFAF Presentation September 26, 2018, Paris



















H1 2018 highlights



















o Interim Group turnover up 21% at €32.2 million

- ➤ Net income from ordinary activities: €2.7 million
- ➤ Consolidated net income: €14.2 million
- ➤ Net debt: €1.6 million
- Accounting gross profit margin up 5%
- Group expansion in the APAC (Asia-Pacific) region has accelerated, with buoyant growth of 130%, accounting for over 15% of Group sales
- Thrustmaster distribution broadened to 100 countries worldwide
- New partnership agreement with US retailer Walmart, the world's number one mass-market retailer, resulting in two of the Group's products being made available in over 3,000 more US stores, with shipments beginning in July
- O Renewed momentum in the Middle East and a new sales structure in the LatAm region





















- Ferrari-licensed Thrustmaster racing wheels officially launched in the Chinese market 0
- Thrustmaster and Hercules launch direct delivery strategy with leading global e-tailers 0
- Hercules rolls out its recovery plan, unveiling a new website and visual identity, including a new 0 logo, and expanding its distribution network, entering into a strategic agreement with Jam Industries/American Music and Sound, the leading US distributor of music equipment



















Overview of 2018 interim financial statements



















H1 2018 key figures

| Q1 + Q2 (in € millions) January 1, 2018 – June 30, 2018 | 30/06/2018 | 30/06/2017 | Change |
|--|------------|------------|--------|
| Total turnover | 32.2 | 26.5 | +21% |
| Current operating income | 2.7 | -0.2 | - |
| Operating income | 2.7 | -0.2 | - |
| Financial income** | 13.3 | 7.4 | - |
| Income tax expenses | -1.9 | -1.1 | - |
| Consolidated net income | 14.2 | 6.1 | - |
| Earnings per share | €0.93 | €0.41 | - |

^{*} Accessories developed to accompany products of third-party companies (Original Equipment Manufacturer).

^{**} Financial income includes the cost of net financial indebtedness, as well as other financial expenses and revenues.



















Turnover by business area

| Q1 + Q2 (in € millions) January 1, 2018 – June 30, 2018 | 30/06/2018 | 30/06/2017 | Change |
|--|------------|------------|--------|
| Thrustmaster gaming accessories ranges | 30.9 | 24.8 | +25% |
| Thrustmaster total | 30.9 | 24.8 | +25% |
| Hercules digital devices | 1.1 | 1.3 | -15% |
| OEM* | 0.2 | 0.4 | -50% |
| Hercules total | 1.3 | 1.7 | -24% |
| Total turnover | 32.2 | 26.5 | +21% |

Turnover by geographical region

| | Jun 30, 2018 | Jun 30, 2017 | Change |
|----------------|--------------|--------------|--------|
| European Union | 16,381 | 14,720 | 11% |
| North America | 9,235 | 8,197 | 13% |
| Other | 6,584 | 3,621 | 82% |
| TOTAL | 32,200 | 26,538 | 21% |

^{*} Accessories developed for third party companies (Original Equipment Manufacturers).



















Income statement to June 30, 2018



















| Net turnover 32,200 26,538 Pucchases -20,823 -18,104 External expenses -6,107 -5,794 Personnel expenses -4,628 -4,082 Taxes and duties -242 -166 Depreciation and amortization -1,526 -1,440 Provisions allowance -661 -596 Changes in inventories 6,903 4,995 Other operating revenues 150 341 Other operating expenses -2,516 -1,918 Current operating income 2,750 -226 Other operations-related expenses 0 0 Other operations-related expenses 0 0 Other operating income 2,750 -226 Cash and cash equivalents revenues 16 1 Cost of gross financial debt 44 84 Cost of net financial debt -28 -83 Other financial expenses 0 0 Income tax expenses -1,910 -1,052 Net income before minority interests | (All entries are in €K) | 30.06.18 | 30.06.17 |
|--|---|----------|----------|
| Purchases -20,823 -18,104 External expenses -6,107 -5,794 Personnel expenses -4,628 -4,082 Taxes and duties -242 -166 Depreciation and amortization -1,526 -1,440 Provisions allowance -661 -596 Changes in inventories 6,903 4,995 Other operating sevenues 150 341 Other operating expenses -2,516 -1,918 Current operating income 2,750 -226 Other operations-related expenses 0 0 Operating income 2,750 -226 Cash and cash equivalents revenues 16 1 Cost of gross financial debt 44 84 Cost of net financial debt -28 -83 Other financial expenses 0 0 Income tax expenses 1,910 -1,052 Net income before minority interests 14,185 6,092 including net income 14,185 6,092 including net income | | | |
| External expenses -6,107 -5,794 Personnel expenses -4,628 -4,082 Taxes and duties -242 -166 Depreciation and amortization -1,526 -1,440 Provisions allowance -661 -596 Changes in inventories 6,903 4,995 Other operating revenues 150 341 Other operating expenses -2,516 -1,918 Current operations-related revenues 0 0 Other operations-related expenses 0 0 Operating income 2,750 -226 Cash and cash equivalents revenues 16 1 Cost of gross financial debt 44 84 Cost of net financial debt -28 -83 Other financial expenses 0 0 Income tax expenses -1,910 -1,052 Net income before minority interests 14,185 6,092 including net income 14,185 6,092 including net income 14,185 6,092 Base earnings per sha | Net turnover | 32,200 | 26,538 |
| Personnel expenses -4,623 -4,082 Taxes and duties -242 -166 Depreciation and amortization -1,526 -1,440 Provisions allowance -661 -596 Changes in inventories 6,903 4,995 Other operating revenues 150 341 Other operating expenses -2,516 -1,918 Current operating income 2,750 -226 Other operations-related revenues 0 0 Other operations-related expenses 0 0 Operating income 2,750 -226 Cash and cash equivalents revenues 16 1 Cost of gross financial debt 44 84 Cost of net financial debt -28 -83 Other financial expenses 0 0 Other financial expenses 0 0 Net income tax expenses -1,910 -1,052 Net income before minority interests 14,185 6,092 including net income 14,185 6,092 including net income | Purchases | -20,823 | -18,104 |
| Taxes and duties -242 -166 Depreciation and amortization -1,526 -1,440 Provisions allowance -661 -596 Changes in inventories 6,903 4,995 Other operating revenues 150 341 Other operating expenses -2,516 -1,918 Current operating income 2,750 -226 Other operations-related revenues 0 0 Other operations-related expenses 0 0 Operating income 2,750 -226 Cash and cash equivalents revenues 16 1 Cost of gross financial debt 44 84 Cost of net financial debt -28 -83 Other financial expenses 0 0 Other financial expenses 0 0 Income tax expenses -1,910 -1,052 Net income before minority interests 14,185 6,092 including net income 14,185 6,092 including net income 14,185 6,092 Base earnings per share | External expenses | -6,107 | -5,794 |
| Depreciation and amortization -1,526 -1,440 Provisions allowance -661 -596 Changes in inventories 6,903 4,995 Other operating revenues 150 341 Other operating expenses -2,516 -1,918 Current operating income 2,750 -226 Other operations-related revenues 0 0 Other operations-related expenses 0 0 Operating income 2,750 -226 Cash and cash equivalents revenues 16 1 Cost of gross financial debt 44 84 Cost of net financial debt -28 -83 Other financial revenues 13,373 7,453 Other financial expenses 0 0 Income tax expenses -1,910 -1,052 Net income before minority interests 14,185 6,092 including net income 14,185 6,092 Base earnings per share €0.93 €0.41 | Personnel expenses | -4,628 | -4,082 |
| Provisions allowance -661 -596 Changes in inventories 6,903 4,995 Other operating revenues 150 341 Other operating expenses -2,516 -1,918 Current operating income 2,750 -226 Other operations-related evenues 0 0 Other operations-related expenses 0 0 Operating income 2,750 -226 Cash and cash equivalents revenues 16 1 Cost of gross financial debt 44 84 Cost of net financial debt -28 -83 Other financial revenues 13,373 7,453 Other financial expenses 0 0 Income tax expenses -1,910 -1,052 Net income before minority interests 14,185 6,092 including net income 14,185 6,092 Ease earnings per share €0.93 €0.41 | Taxes and duties | -242 | -166 |
| Changes in inventories 6,903 4,995 Other operating revenues 150 341 Other operating expenses -2,516 -1,918 Current operating income 2,750 -226 Other operations-related expenses 0 0 Other operations-related expenses 0 0 Operating income 2,750 -226 Cash and cash equivalents revenues 16 1 Cost of gross financial debt 44 84 Cost of net financial debt -28 -83 Other financial revenues 13,373 7,453 Other financial expenses 0 0 Income tax expenses -1,910 -1,052 Net income before minority interests 14,185 6,092 including net income 14,185 6,092 minority interest share 0 0 Group net income 14,185 6,092 Base earnings per share €0.93 €0.41 | Depreciation and amortization | -1,526 | -1,440 |
| Other operating revenues 150 341 Other operating expenses -2,516 -1,918 Current operating income 2,750 -226 Other operations-related revenues 0 0 Other operations-related expenses 0 0 Operating income 2,750 -226 Cash and cash equivalents revenues 16 1 Cost of gross financial debt 44 84 Cost of net financial debt -28 -83 Other financial revenues 13,373 7,453 Other financial expenses 0 0 Income tax expenses -1,910 -1,052 Net income before minority interests 14,185 6,092 including net income from terminated activities 0 0 Minority interest share 0 0 Group net income 14,185 6,092 Base earnings per share €0.93 €0.41 | Provisions allowance | -661 | -596 |
| Other operating expenses -2,516 -1,918 Current operating income 2,750 -226 Other operations-related revenues 0 0 Other operations-related expenses 0 0 Operating income 2,750 -226 Cash and cash equivalents revenues 16 1 Cost of gross financial debt 44 84 Cost of net financial debt -28 -83 Other financial revenues 13,373 7,453 Other financial expenses 0 0 Income tax expenses -1,910 -1,052 Net income before minority interests 14,185 6,092 including net income from terminated activities 0 0 Minority interest share 0 0 Group net income 14,185 6,092 Base earnings per share €0.93 €0.41 | Changes in inventories | 6,903 | 4,995 |
| Current operating income 2,750 -226 Other operations-related revenues 0 0 Other operations-related expenses 0 0 Operating income 2,750 -226 Cash and cash equivalents revenues 16 1 Cost of gross financial debt 44 84 Cost of net financial debt -28 -83 Other financial revenues 13,373 7,453 Other financial expenses 0 0 Income tax expenses -1,910 -1,052 Net income before minority interests 14,185 6,092 including net income from terminated activities 0 0 Minority interest share 0 0 Group net income 14,185 6,092 Base earnings per share €0.93 €0.41 | Other operating revenues | 150 | 341 |
| Other operations-related revenues 0 0 Other operations-related expenses 0 0 Operating income 2,750 -226 Cash and cash equivalents revenues 16 1 Cost of gross financial debt 44 84 Cost of net financial debt -28 -83 Other financial revenues 13,373 7,453 Other financial expenses 0 0 Income tax expenses -1,910 -1,052 Net income before minority interests 14,185 6,092 including net income from terminated activities 0 0 Minority interest share 0 0 Group net income 14,185 6,092 Ease earnings per share €0.93 €0.41 | Other operating expenses | -2,516 | -1,918 |
| Other operations-related expenses 0 0 Operating income 2,750 -226 Cash and cash equivalents revenues 16 1 Cost of gross financial debt 44 84 Cost of net financial debt -28 -83 Other financial revenues 13,373 7,453 Other financial expenses 0 0 Income tax expenses -1,910 -1,052 Net income before minority interests 14,185 6,092 including net income from terminated activities 0 0 Minority interest share 0 0 Group net income 14,185 6,092 Base earnings per share €0.93 €0.41 | Current operating income | 2,750 | -226 |
| Operating income 2,750 -226 Cash and cash equivalents revenues 16 1 Cost of gross financial debt 44 84 Cost of net financial debt -28 -83 Other financial revenues 13,373 7,453 Other financial expenses 0 0 Income tax expenses -1,910 -1,052 Net income before minority interests 14,185 6,092 including net income from terminated activities 0 0 Minority interest share 0 0 Group net income 14,185 6,092 Base earnings per share €0.93 €0.41 | Other operations-related revenues | 0 | 0 |
| Cash and cash equivalents revenues 16 1 Cost of gross financial debt 44 84 Cost of net financial debt -28 -83 Other financial revenues 13,373 7,453 Other financial expenses 0 0 Income tax expenses -1,910 -1,052 Net income before minority interests 14,185 6,092 including net income from terminated activities 0 0 Minority interest share 0 0 Group net income 14,185 6,092 Base earnings per share €0.93 €0.41 | Other operations-related expenses | 0 | 0 |
| Cost of gross financial debt 44 84 Cost of net financial debt -28 -83 Other financial revenues 13,373 7,453 Other financial expenses 0 0 Income tax expenses -1,910 -1,052 Net income before minority interests 14,185 6,092 including net income from terminated activities 0 0 Minority interest share 0 0 Group net income 14,185 6,092 Base earnings per share €0.93 €0.41 | Operating income | 2,750 | -226 |
| Cost of net financial debt -28 -83 Other financial revenues 13,373 7,453 Other financial expenses 0 0 Income tax expenses -1,910 -1,052 Net income before minority interests 14,185 6,092 including net income from terminated activities 0 0 Minority interest share 0 0 Group net income 14,185 6,092 Base earnings per share €0.93 €0.41 | Cash and cash equivalents revenues | 16 | 1 |
| Other financial revenues 13,373 7,453 Other financial expenses 0 0 Income tax expenses -1,910 -1,052 Net income before minority interests 14,185 6,092 including net income from terminated activities 0 0 Minority interest share 0 0 Group net income 14,185 6,092 Base earnings per share €0.93 €0.41 | Cost of gross financial debt | 44 | 84 |
| Other financial expenses 0 0 Income tax expenses -1,910 -1,052 Net income before minority interests 14,185 6,092 including net income from terminated activities 0 0 Minority interest share 0 0 Group net income 14,185 6,092 Base earnings per share €0.93 €0.41 | Cost of net financial debt | -28 | -83 |
| Income tax expenses -1,910 -1,052 Net income before minority interests 14,185 6,092 including net income from terminated activities 0 0 Minority interest share 0 0 Group net income 14,185 6,092 Base earnings per share €0.93 €0.41 | Other financial revenues | 13,373 | 7,453 |
| Net income before minority interests 14,185 6,092 including net income from terminated activities 0 0 Minority interest share 0 0 Group net income 14,185 6,092 Base earnings per share €0.93 €0.41 | Other financial expenses | 0 | 0 |
| including net income from terminated activities 0 0 Minority interest share 0 0 Group net income 14,185 6,092 Base earnings per share €0.93 €0.41 | Income tax expenses | -1,910 | -1,052 |
| Minority interest share 0 0 Group net income 14,185 6,092 Base earnings per share €0.93 €0.41 | Net income before minority interests | 14,185 | 6,092 |
| Group net income 14,185 6,092 Base earnings per share €0.93 €0.41 | including net income from terminated activities | 0 | 0 |
| Base earnings per share €0.93 €0.41 | Minority interest share | 0 | 0 |
| | Group net income | 14,185 | 6,092 |
| Diluted earnings per share €0.93 €0.40 | Base earnings per share | €0.93 | €0.41 |
| | Diluted earnings per share | €0.93 | €0.40 |



















Balance sheet at June 30, 2018



















| ASSETS | Net | Net |
|-------------------------------|----------|----------|
| | 30.06.18 | 31.12.17 |
| (All entries are in €K) | | |
| | | |
| Excess fair market values | 0 | 0 |
| Intangible fixed assets | 11,216 | 10,649 |
| Tangible fixed assets | 2,537 | 2,318 |
| Financial assets | 593 | 416 |
| Income tax assets | 554 | 544 |
| Deferred tax assets | 0 | 0 |
| | | |
| Non-current assets | 14,900 | 13,927 |
| | | |
| Inventories | 13,779 | 8,367 |
| Customers | 17,718 | 23,913 |
| Other receivables | 2,194 | 1,348 |
| Financial assets | 41,715 | 28,470 |
| Income tax assets receivables | 0 | 0 |
| Cash and cash equivalents | 6,454 | 10,294 |
| - | | |
| Current assets | 81,860 | 72,392 |
| | | |
| Total assets | 96,760 | 86,319 |



















LIABILITIES AND SHARE HOLDERS' EQUITY

| Emplerites and stratefic Education | 30.06.18 | 31.12.17 |
|--|----------|----------|
| (All entries are in €K) | | |
| Capital (1) | 11,771 | 11,554 |
| Premiums (1) | 10,551 | 10,472 |
| Reserves and consolidated income (2) | 38,077 | 23,162 |
| Forex adjustments | 144 | 281 |
| Group shareholders' equity | 60,543 | 45,469 |
| Minority interests | 0 | 0 |
| Shareholders' equity | 60,543 | 45,469 |
| | 050 | 004 |
| Personnel commitments | 959 | 904 |
| Loans | 4,120 | 5,703 |
| Other liabilities | 0 | 0 |
| Deferred tax liabilities | 4,244 | 2,588 |
| Non-current liabilities | 9,323 | 9,195 |
| Suppliers | 15,040 | 15,376 |
| Short-term loans | 3,908 | 4,861 |
| Fiscal liabilities | 435 | 960 |
| Other liabilities | 7,444 | 9,455 |
| Provisions | 67 | 1,003 |
| Current liabilities | 26,894 | 31,655 |
| Total liabilities and shareholders' equity | 96,760 | 86,319 |

- Of the consolidated parent company
 Net income for the fiscal year: €+14,185K.



















Statement of cash flows



















| (All entries are in €K) | 30.06.18 | 30.06.17 |
|---|----------|----------|
| Cashflow linked to operating activities | | |
| Net income of integrated companies | 14,185 | 6,092 |
| + Depreciation, amortization and provisions allowance (excluding that linked to current assets) | 1,667 | 1,545 |
| - Depreciation, amortization and provisions recovery | -930 | -502 |
| -/+ Unrealized gains and losses linked to changes in fair value | -13,245 | -7,049 |
| +/- Expenses and revenues linked to stock options | 0 | 0 |
| -/+ Net gain/loss on disposals | 0 | -2 |
| Deferred tax change | 1,656 | 982 |
| Cashflow after cost of net financial debt | 3,333 | 1,066 |
| Cost of net financial debt | 28 | 83 |
| Cashflow before cost of net financial debt | 3,361 | 1,149 |
| Cashflow Forex adjustment | 1 | -17 |
| Inventories | -5,412 | -4,260 |
| Customers | 6,195 | 7,480 |
| Suppliers | -336 | 804 |
| Other | -2,378 | -2,475 |
| Working capital requirements change | -1,931 | 1,549 |
| | | |
| Net cashflow linked to operating activities | 1,403 | 2,598 |
| | | |
| Cashflow linked to investments | | |
| Intangible fixed asset acquisitions | -1,305 | -946 |
| Tangible fixed asset acquisitions | -715 | -229 |
| Intangible and tangible fixed asset disposals | 0 | 2 |
| Financial fixed asset acquisitions | -43 | -2 |
| Financial fixed asset disposals | 1 | 0 |
| Net cashflow on subsidiary acquisitions/disposals | 0 | 0 |
| Net cashflow linked to investment activities | -2,062 | -1,175 |



















| (All entries are in €K) | 30.06.18 | 30.06.17 |
|---|----------|----------|
| Cashflow linked to financing activities | | |
| Capital increase or cash contribution | 329 | 0 |
| Dividends paid to minority interests | 0 | 0 |
| Debtissuame | 0 | 0 |
| Shareholders' current account reimbursement | -972 | 0 |
| Debt repayments | -2,661 | -1,253 |
| Other cashflow linked to financing activities | 0 | 0 |
| Total cashflow linked to financing activities | -3,304 | -1,253 |
| Forex adjustment impact | -5 | -32 |
| Cashflow change | -3,968 | 138 |
| Net cashflow at fiscal year start | 10,279 | -3,953 |
| Net cashflow at fiscal year end | 6,311 | -3,815 |











Hercules product ranges

DJing and digital music



Wireless speakers for smartphones and tablets





Hercules DJ events – 2018

- CES Las Vegas 2018
- NAMM Show 2018

- Dancefair 2018
- **BPM Birmingham Show** 2018



























HERCULES WAE RANGE



WAE Ambassadors



Fabio Wibmer
Austria
Trials & mountain
biking
Over 1m YouTube
subscribers



Julien Cudot France Freestyle roller skating



Delphine Cousin France Windsurfing



Nicolas Vuillermot France Bike trials



NEW! Corey Martinez USA BMX



NEW!
Simon Perdrix
France
Mountain biking

























DJCONTROL STARLIGHT



DJCONTROL STARLIGHT

FULL-FEATURED DJ CONTROLLER

CONTROLS

Touch detection on jog wheels



Solid knobs and faders

AUDIO



Headphones output +

Speakers output

RGB BACKLIT BASE

Visual feedback: easier mixing, and a more entertaining show



The perfect DJ controller to get started DJing with Serato:

- Serato DJ Lite included
- Mix anywhere with this full-featured, mobile DJ controller
- Monitor your mix on headphones and play it through speakers thanks to the built-in DJ audio interface
- Control playback and scratch easily with the touch-detecting jog wheels
- Bass EQ/filter rotary knobs for smooth transitions
- Add colors to your mix with clear, strong RGB strobe effect backlighting underneath the base

HERCULES DJ CONTROLLERS

DJCONTROL INPULSE 200



SRP: €99.99





- Start to DJ with the right controller
- Train your ears and learn to beat match manually with builtin dynamic light guides
- Follow the DJ Academy tutorials integrated into DJUCED®
- The Intelligent Music Assistant analyzes and suggests the best tracks using DJUCED®
- Set the **energy** level for your party to match the best songs for the occasion
- Be confident and have fun!

Deck controls:

- Jog wheel: touch detection for scratch mode
- 4 pads: activate 4 modes (hot-cue, roll, fx, sampler)
- Loop in/loop out keys
- Tempo/pitch fader

Mixer controls:

- Set the gain, 2 EQ levels, filter on knobs, volume and mix on faders
- Set the **master volume** and select a preview

Built-in audio:

• Master speaker output + headphones output



HERCULES DJ CONTROLLERS

DJCONTROL INPULSE 300



SRP: €199.99





- Learn to DJ and mix in the best way possible
- Train your ears and manually beat match with built-in dynamic light guides
- Follow the DJ Academy tutorials integrated into DJUCED®
- The Intelligent Music Assistant analyzes and suggests the best tracks using DJUCED®
- Set the **energy** level for your party to match the best songs for the occasion

Deck controls:

- Large jog wheel: 150 mm/5.9" with touch detection
- 8 pads: activate 8 modes (hot-cue, roll, slicer, sampler, toneplay and more)
- Effects control rack: 1 key and 2 rotary knobs
- Slip, quantize, loop in and loop out keys
- Tempo/pitch fader

Mixer controls:

- Set the gain, 3 EQ levels, filter on knobs, volume and mix on faders
- Set the **master volume** and select a preview
- · Check levels on the deck VU-meter and master VU-meter

Built-in audio:

Master speaker output + headphones output



HERCULES DJ CONTROLLERS

HERCULES DJSTARTER KIT





Hercules DJStarter Kit with Serato DJ Lite

- DJ controller: Hercules DJControl Starlight
- DJ software: Serato DJ Lite
- DJ speakers: Hercules DJMonitor 32
- DJ headphones: Hercules HDP DJ M40.2

All you need to start and become a DJ

- 2-deck DJ controller with built-in audio
- Serato DJ Lite DJ software for PC/Mac® included with your controller
- 2 x 15W RMS active speakers to mix at home
- DJ headphones to preview next track

Ready to start

- Comprehensive kit: 3 companion DJ gears at your service
- Tailored for beginners: easy to carry, easy to install

SRP: €179.99







DJMonitor 42

4-inch studio monitor for skilled DJs

✓ COMPACT

HD driver units are the perfect solution for near-field studio monitoring.

- Flexibility and simple controls
- Direct access to volume, bass and treble

✓ CLEAR

- 4-inch **Kevlar** woofer
- Custom-designed to deliver precise high frequencies of up to **20** kHz.

Acoustic tube.

- Our double acoustic tubes **ensure clear, high-quality** audio reproduction

✓ ACCURATE

These speakers ensure crisp sound. Speaker cabinets are made from wood to reduce resonance at all volumes.

RMS Power: 40 Watts

Peak RMS Power: 80 Watts







DJMonitor 32

3-inch studio monitor for **beginner DJs**

- Wood cabinet for clear sound
 6 mm MDF cabinet for a clear sound
- **3-inch woofer** Composite 3-inch membrane
- Bass tube
 Double bass tube with new output angle

RMS Power: 30 Watts

Peak RMS Power: 60 Watts















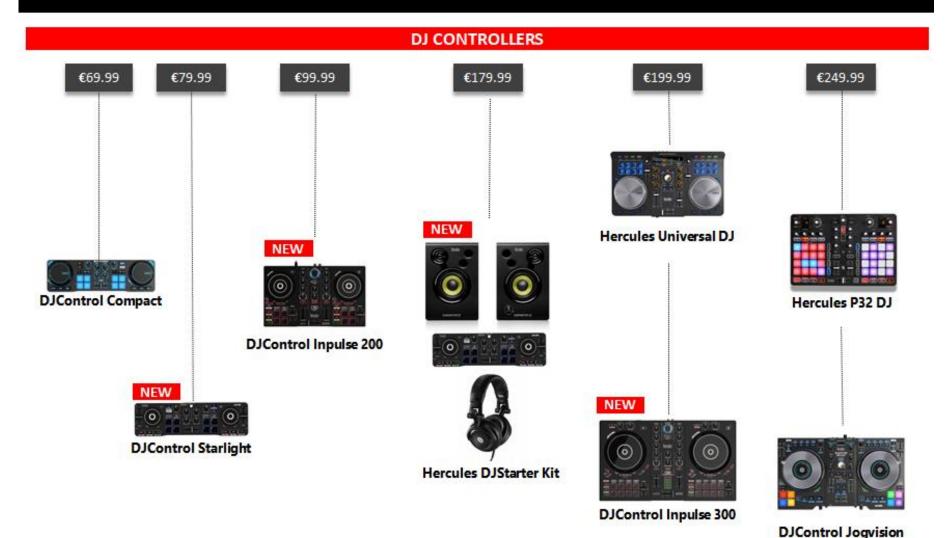






HERCULES DJ RANGE

NEW





















HERCULES DJ RANGE

NEW





















New Hercules visual identity

Hercules: a new logo

Hercules announces a complete redesign of its image to reflect its unique and successful track record over the nearly 40 years since the brand was founded. Present in over 85 countries, Hercules aims to be more open and in tune with its users worldwide. The first step in this process: a new logo. Out with the box and its iconic polygons (symbols of bygone graphic cards), in with a logo that's simpler, more accessible and more harmonious. The font created by the Hercules design team is sleeker and lighter, in keeping with the world of music. At the base of the new Hercules logo are three powerful, inseparable triangles that represent the brand's strength and core values: innovation, authenticity, and passion. Finally, the logo is open, which reaffirms the brand's vision: music is open to everyone.





















New Hercules visual identity

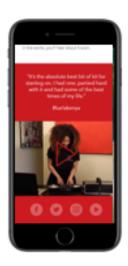
hercules.com: a new style

To reinforce its strategy, the hercules.com website has been completely revamped, with a more intuitive interface and a design rooted in the moment. It encourages sharing by featuring a social wall that places the user at the very heart of its strategy.

At a time when brands have to be everywhere, faced with multi-channel, multi-product, multitasking, multi-everything customers, Hercules is reinventing its website by offering a new experience for music enthusiasts and DJs of all types, whether they're just getting started or already have experience in DJing.





























Hercules: a clear and confident positioning

Over the years, Hercules has evolved with the times. Hercules cultivated its reputation for excellence thanks to unique innovations like the launch of the very first DJ controller with an integrated sound card in 2003, the DJConsole, which was a true leap forward. As a specialist in accessible consumer DJ solutions, Hercules has always been committed to serving music lovers, and today the brand wants to go even further. Hercules accompanies music aficionados through their first steps as they learn the art of DJing, by helping them learn the ins and outs and progress with pleasure.

The Hercules rebrand is backed by a new, bold tagline: IT'S YOUR TURN.



IT'S YOUR TURN to get started with ease, mix with confidence, and progress quickly. With Hercules, becoming a DJ has never been easier or more accessible.

THRUSTMASTER®

Gaming headsets

Racing wheels

Gamepads

Joysticks























Thrustmaster product ranges

Racing accessories



Gaming headsets



Joysticks























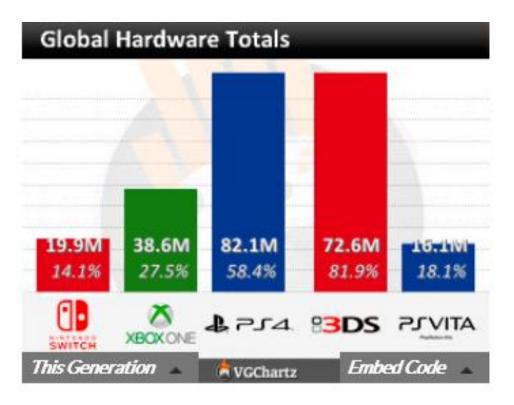


<u>Installed based of new consoles worldwide</u>:

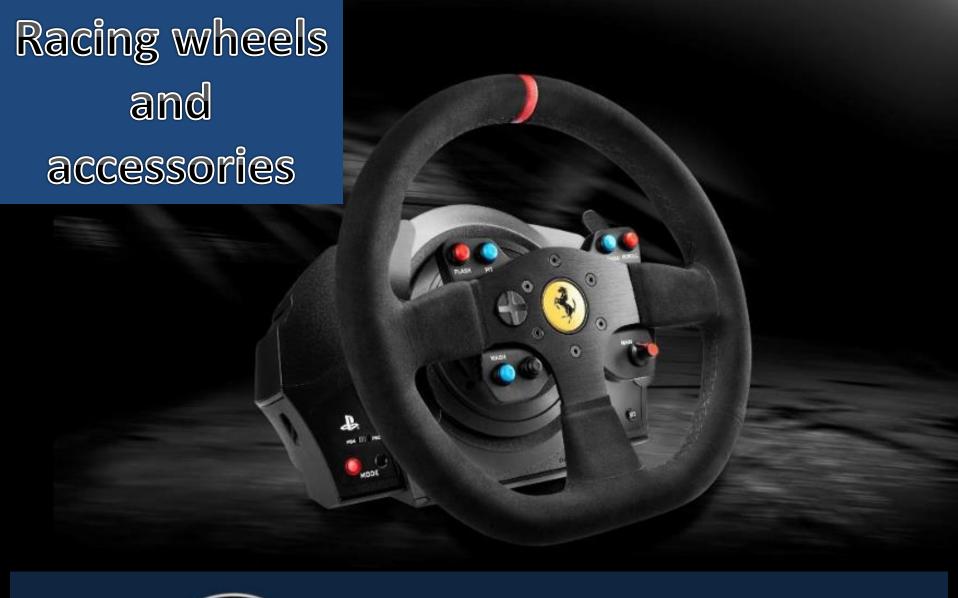
over 229.3 million consoles

(vs. 214.5 million at February 22, 2018)

of which 82.1 million PS®4 and 38.6 million Xbox® One (vs. 75.9 million PS®4 and 36.3 million Xbox® One at February 22, 2018)



Source: VGChartz, August 25, 2018









































Following the launch of the TSS Handbrake Sparco Mod,
Thrustmaster announced the release of the **TM Racing Clamp**,
an ultra-stable fixing system enabling virtual drivers to securely
attach their TSS Handbrake and TH8A gearbox to a table or desk
without the need for a cockpit

TM RACING CLAMP: KEY POINTS





2- 100% METAL



3- FOR DESKS AND TABLES FROM 0.6" TO 2" (15 to 50mm) THICK



4- ADJUSTABLE FOR MANY DIFFERENT SETUPS





















TSS HANDBRAKE SPARCO MOD +























Sparco Mod

Hands on Sparco and rally world thanks to Thrustmaster TSS HANDBRAKE Sparco Mod +!


Progressive handbrake and sequential shifter by Sparco: become the new racing master on console!

Now compatible on Xbox One, PS4 & PC (Windows 10, 8, 7)!









AVAILABILITY: FALL 2018





































JOYSTICKS























Realistic joystick

- Officially licensed by Bandai Namco Ace Combat
- Officially licensed by Sony Interactive Entertainment
- Optimal Joystick Mapping developed by the game development team
- Plug & Play to provide the ultimate Joystick experience in the most famous flying franchise on videogames consoles.
- Ergonomically designed to adapt to all types of flights in Ace Combat at full speed, whether in VR or non VR experience
- Adjustable stick resistance with large hand rest
- Full-size detachable throttle for easy manoeuver even in VR.
- Dual rudder system: by rotating handle (with integrated locking system) or by progressive tilting lever
- Weighted base for enhanced stability
- Comprehensive flight gear: 5 axes + 12 action buttons + 1 rapid fire trigger + 1 multidirectional hat switch (navigation / panoramic view)
- Built-in official buttons for PlayStation®4 system (PS/SHARE/OPTIONS). Access social functions, switch between the game and the system, navigate through the system's menus, etc.
- Recognized in compatible games as a real joystick for optimum flight precision
- List of compatible PS4™ games available at http://ts.thrustmaster.com/





Joystick, throttle, Allen key, user manual including consumer warranty information.





















T.FLIGHT U.S. AIR FORCE EDITION























Thrustmaster strengthened its flight simulation ecosystem over the period, launching its new high-end Gaming T.Flight US Air Force Edition headset, officially licensed by the US Army

Thrustmaster, leaders in flight sim peripherals since 1990, now presents the T.Flight U.S. Air Force Edition gaming headset. This new headset is the result of years of experience and has been designed to pay tribute to Air Force pilots.























TPR PENDULAR RUDDER





























PENDUL_R: A revolutionary rudder mechanism



H.E.A.R.T. HallEffect AccuRate Technology: Unrivaled precision

Professional rudder for flight simulation, featuring PENDUL_R™ pendular technology for ultimate precision and smoothness

Revolutionary rudder mechanism

- Thrustmaster PENDUL_R™ technology: unique suspended mechanism for smooth, fluid motion. In conjunction with the magnetic sensors, this mechanism ensures perfect precision, even for minor adjustments.
- Two very precise differential brakes for perfectly-proportioned braking.
- 100% metal structure weighs more than 15.4 lb / 7 kg.
- 32 industrial plain bearings.
- Realistic dimensions: 20.9 x 14.2 x 14.2 inches / 53 x 36 x 36 cm (W x D x H).
- Metal base plate for excellent stability, even when used without a cockpit.
- The rudder can be attached to a cockpit.

Unrivaled precision, from the designer of the HOTAS Warthog

- H.E.A.R.T. (HallEffect AccuRate Technology) technology: 3D Hall effect magnetic sensors.
- 16-bit precision on 3 axes (rudder / left differential brake / right differential brake): 65,536 values on each axis; 0.005° of precision.
- The magnets ensure ultra-precise, frictionless action that won't change over time.
- Built-in electronics, with the ability to update the device's firmware.



Gaming headsets



















T.RACING SCUDERIA FERRARI **EDITION**





























T.Racing Scuderia Ferrari Edition Gaming Headset

- The official Ferrari license allows Thrustmaster to target a massive audience
- The Officially Licensed Product logo guarantees customers a product that carries Ferrari's values



Audio performance

- True 50mm/2" analytic drivers provide crystal-clear audio without any saturation
- Provides audio feedback designed exactly as game developers intended, thanks to the stable frequency response curve that has been optimized for gaming sessions, with perfect balance between bass, mids and treble
- 116±3dBSPL output for elite distortion control (≤1%) and precision
- The best of our audio expertise, taking gaming performance to the next level



Universal headset for full compatibility (3.5mm/1/8" jack connector)

- Optimized for full compatibility with PlayStation®4, Xbox One®*, Nintendo Switch™**, PC and Mac®
- Also compatible with Nintendo 3DS™, PlayStation®Vita, tablets and smartphones



Designed for comfort and flexibility

- Outstanding comfort inspired by real life paddock headsets:
 25mm/1-inch thick over-ear memory foam ear cushions with gel layer for utmost comfort during hours of play
- Effective passive isolation
- Up to 3 meters / 9ft10in of cable to adapt to any type of gaming configuration



High-performance microphone

- Unidirectional microphone, designed to target only your voice for the most effective communication with your teammates
- Detachable and adjustable microphone in order to adapt to every player's head size and shape



Sound control

- On-ear volume knob, allowing the player to adjust the audio level of the game
- Mic volume and mute controls on in-line controller for easy access









































RAINBOW SIX LICENSED HEADSETS

(Marketed in North, South and Central America)























Y-300CPX SIX COLLECTION EDITION - GAMING HEADSET Officially licensed for Rainbow Six Siege game























Y-300CPX SIX COLLECTION EDITION - GAMING HEADSET Officially licensed for Rainbow Six Siege game





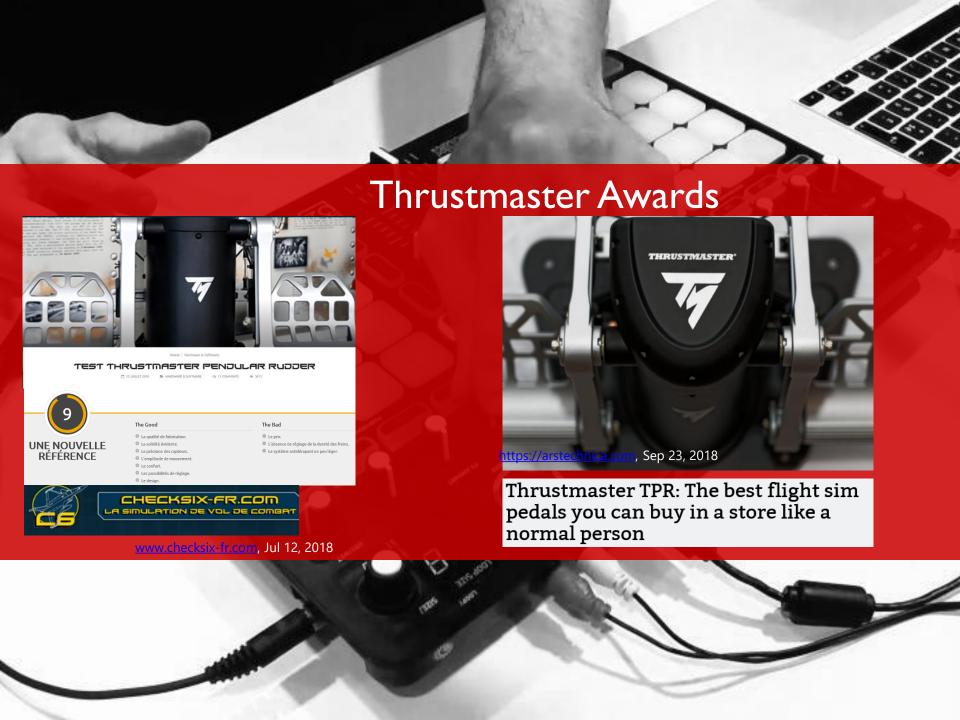


DESIGN SIX SIEGE PERSONNALISABLE



























Increased import tariffs on certain products assembled in China and imported into the United States

In connection with its negotiations with China, the US Government has decided to tax certain products manufactured in China. This measure applies to certain customs codes for products manufactured by the Group and assembled in China. Around one-quarter of products marketed by the Group in the United States are affected, and will be subject to an additional tax of 10% on imports from September 24, 2018 and 25% on imports from January 1, 2019.

The Group plans to pass on this increase in its selling prices.

The Group nevertheless forecasts continued strong growth in its US sales in 2019.



















2018 outlook



















The Group is maintaining its forecasts of strong growth in turnover and net operating income in the fiscal year.

